

# 905nm Pulsed Laser Diode

905nm/25W

#### **GENERAL DESCRIPTION**

The LDP905 series pulsed laser diodes feature stripe widths of 30µm to 220µm and can be stacked three or four emitters to realize the output power 15W to 150W. The high optical output and high density emission performance translate to superior beam performance which contributes to higher accuracy and expands longer distances in various LiDAR applications. LDP-905025-3S-18 is a 25W infrared high peak power laser diode with 70x10µm emitting area. The industry TO18 hermetic package ensures high reliability and temperature stability.

#### FEATURES

- Suited for short laser pulses from 1 to 200 ns
- 3 epi-stacked emitters structure for high density emission
- Robust TO-can package for high volume applications
- RoHS compliant

#### **SERVICE**

Optionally, we offer the complete value chain:

We design and develop laser products which are optimized to meet the specific requirements of your application. In order to evaluate the performance of the lasers in the design phase we offer the rapid manufacture of prototypes and small series production.

#### **APPLICATIONS**

- Robot vacuum cleaner
- Automatic guided vehicles (AGVs)
- Other security devices



# Specifications

### **Optical & Electrical**

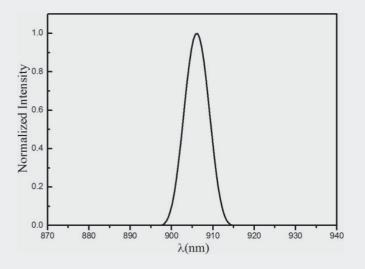
I<sub>f</sub>=11A; t<sub>p</sub>=100ns; D=0.1%; T<sub>s</sub>=25°C

Parameter	Symbol	Minimum	Typical	Maximum
Peak Output power	Po	20W	25W	30W
Peak wavelength	$\lambda_p$	895nm	905nm	915nm
Spectral width (FWHM)	dλ	-	5nm	
Beam divergence (FWHM)	$\theta_{ {\mathbb I }}   x   \theta_{\perp}$	-	11°x25°	-
Emitting Area	WxH	-	70μm x 10μm	-
Threshold current	I <sub>th</sub>	-	0.3A	0.5A
Operating current	I <sub>op</sub>	-	8A	11A
Operating voltage	V <sub>f</sub>	-	12V	14V

#### Absolute Maximum

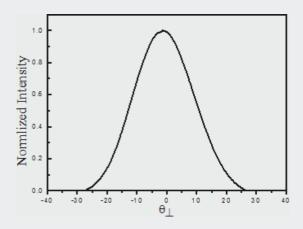
Parameter	Symbol	Minimum	Maximum	Test Conditions
Reverse voltage	Vr	-	2V	-
Pulse width (FWHM)	tp	-	200ns	-
Duty cycle	D <sub>c</sub>	-	0.1%	-
Operating case temperature	T <sub>op</sub>	-40°C	85°C	-
Storage temperature range	T <sub>stg</sub>	-40°C	100°C	-
Lead soldering time	T <sub>sol</sub>	-	3sec.	260°C

# Wavelength spectrum

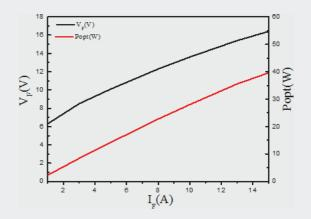




## Fast axis far-field patten

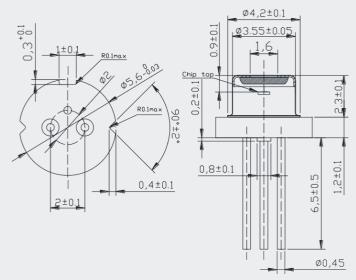


### Optical power vs current

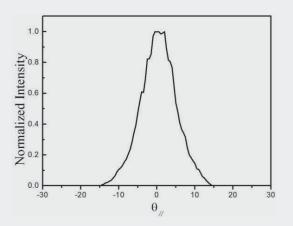


# Dimensions

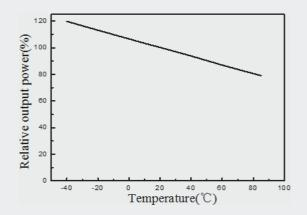
Unit: mm



## Slow axis far-field patten



# Optical power vs Temperature



4in1 Photonics LLC. 8407 Central Avenue, Suite#2084 Newark, CA 94560, US www. 4in1photonics.com